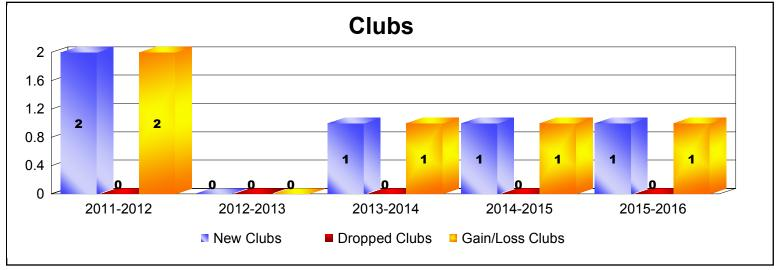
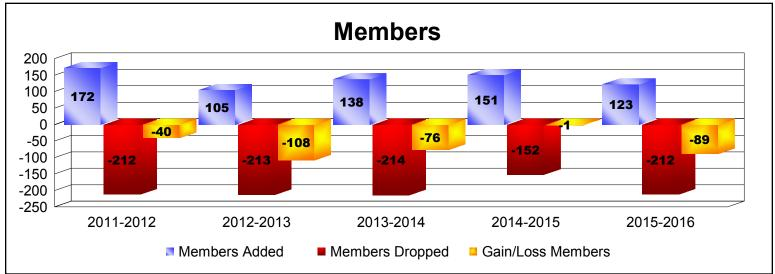
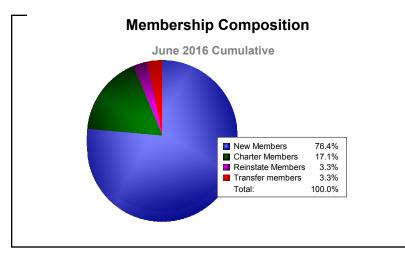
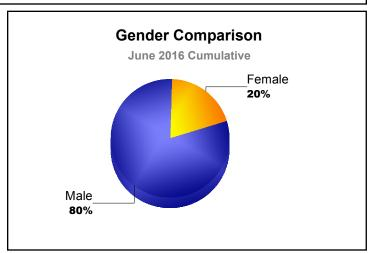
District 108IB2 As of June 2016 Cumulative

Year	New Clubs	Dropped Clubs	Gain/ Loss Clubs	New Members	Charter Members	Reinstate Members	Transfer Members	Total Member Added	Total Members Dropped	Gain/ Loss Members
2011-2012	2	0	2	92	55	9	16	172	-212	-40
2012-2013	0	0	0	98	0	4	3	105	-213	-108
2013-2014	1	0	1	94	20	14	10	138	-214	-76
2014-2015	1	0	1	110	29	3	9	151	-152	-1
2015-2016	1	0	1	94	21	4	4	123	-212	-89
Average	1	0	1	98	25	7	8	138	-201	-63









MBR0065 Page 1 of 1 9/15/2016 10:42:35AM